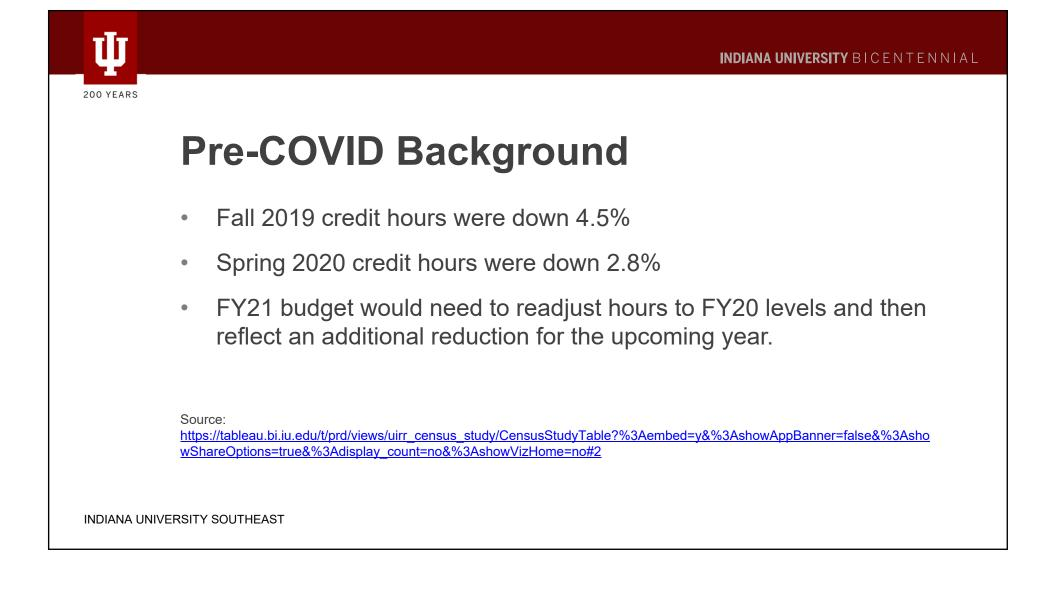
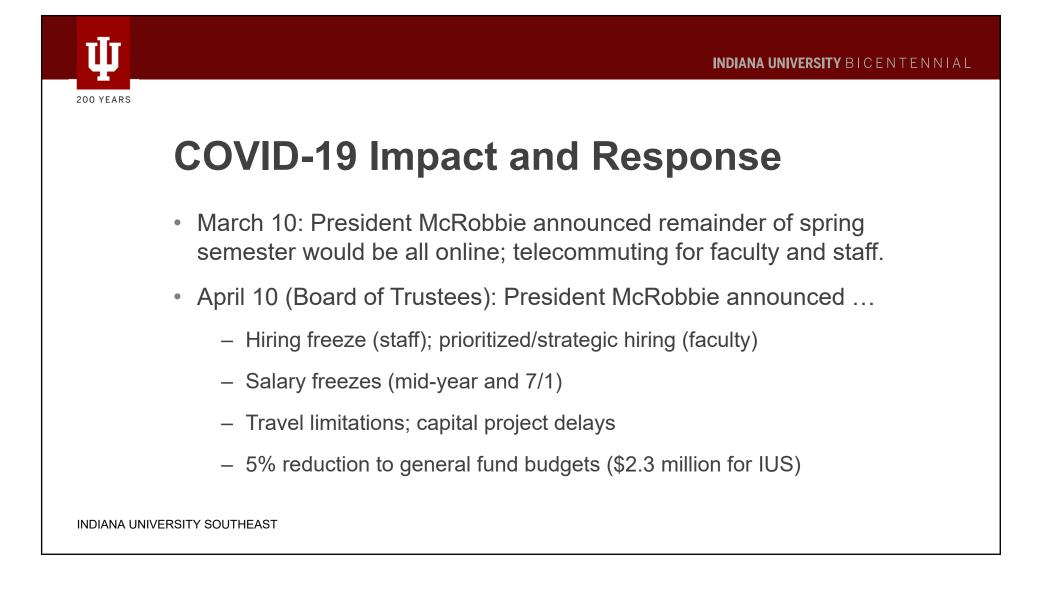


INDIANA UNIVERSITY BICENTENNIAL

**Office of Administrative Affairs** 

# **FY21 Budget Overview**








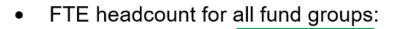
#### INDIANA UNIVERSITY BICENTENNIAL



### **Summary of Budget Reductions**

Object Level Name	Reduction
Academic Salaries	\$546,100
Professional Salaries	242,800
Bi-Weekly Salaries	228,400
Other Compensation	193,600
Benefits	428,000
General Expenses	528,600
Travel	3,700
Capital Assets	25,300
Reserves	70,400
Transfers	186,000
Total	\$2,452,900





Budgeted Headcount	FY20	FY21	Inc./-Dec.
Faculty	231.0	220.4	-10.6
Professional Staff	104.5	96.6	-7.9
Support Staff	111.7	102.8	-8.9
Total	447.2	419.8	-27.4

• FTE headcount for the general fund:

<b>Budgeted Headcount</b>	FY20	FY21	Inc./-Dec.
Faculty	230.0	219.8	-10.2
Professional Staff	87.0	79.1	-7.9
Support Staff	96.6	91.7	-4.9
Total	413.6	390.6	-23.0

INDIANA UNIVERSITY SOUTHEAST

ŪJ

200 YEARS






### **New Development Week of 6/15/20**

- The State Budget Agency approved a 7% reduction in state operating appropriation for all publically-funded universities in Indiana.
- The reduction for the Southeast campus is \$1,156,600 in FY21.
- The State Budget Agency proposed holding the funds as a "reserve."
- On the next slide, you will see the reduction in State Appropriation (revenue) with an offset in Reserves (expenses) to keep the budget balanced.

#### INDIANA UNIVERSITY BICENTENNIAL

### FY21 General Fund Financial Summary

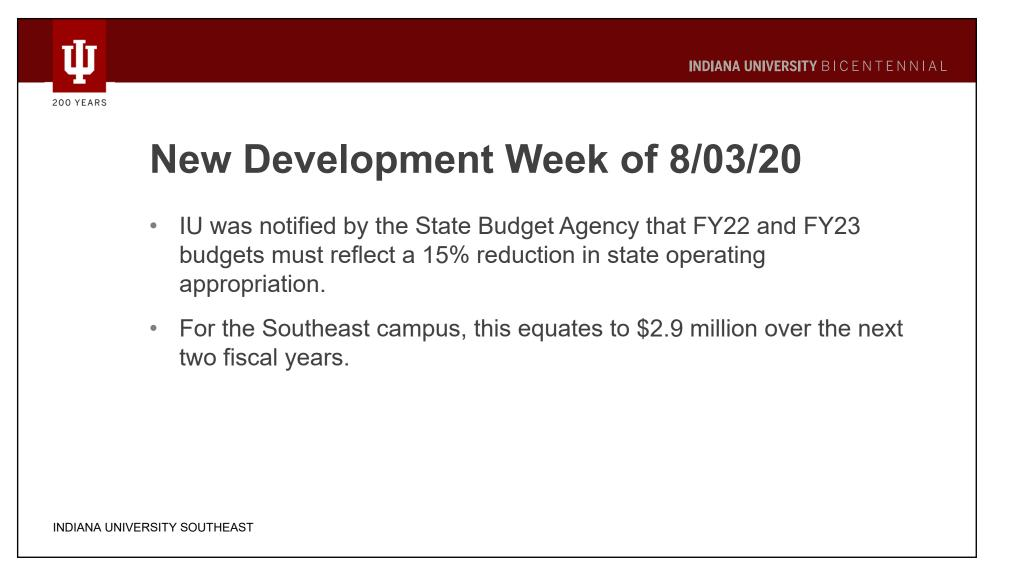
Revenue	<u>FY20</u>	<u>FY21</u>	<u>\$ Inc/(Dec)</u>	<u>% Inc/-Dec</u>
Student Fees	\$33,358,132	\$31,449,927	\$(1,908,205)	-5.7%
State Appropriation	22,963,530	21,805,855	(1,157,675)	-5.0%
Other Revenue	1,063,000	510,496	(552,504)	-52.3%
Total Revenue	\$57,384,662	\$53,766,278	\$(3,618,384)	-6.3%
Expenses	<u>FY20</u>	<u>FY21</u>	<u>\$ Inc/(Dec)</u>	<u>% Inc/-Dec</u>
Compensation	\$40,336,439	\$38,697,623	\$(1,638,816)	-4.1%
Financial Aid	940,879	931,879	(9,000)	-1.0%
General Expenses	7,041,069	6,512,515	(528,554)	-7.5%
Utilities	1,328,502	1,328,502	0	0%
Travel	192,928	189,205	(3,723)	-1.9%
Capital	448,708	423,408	(25,300)	-5.6%
Reserves	170,725	(1,056,224)	(1,226,949)	-718.7%
Transfers	7,076,192	6,739,370	(186,042)	-2.7%
Total Expenses	\$57,384,662	\$53,766,278	\$(3,618,384)	-6.3%

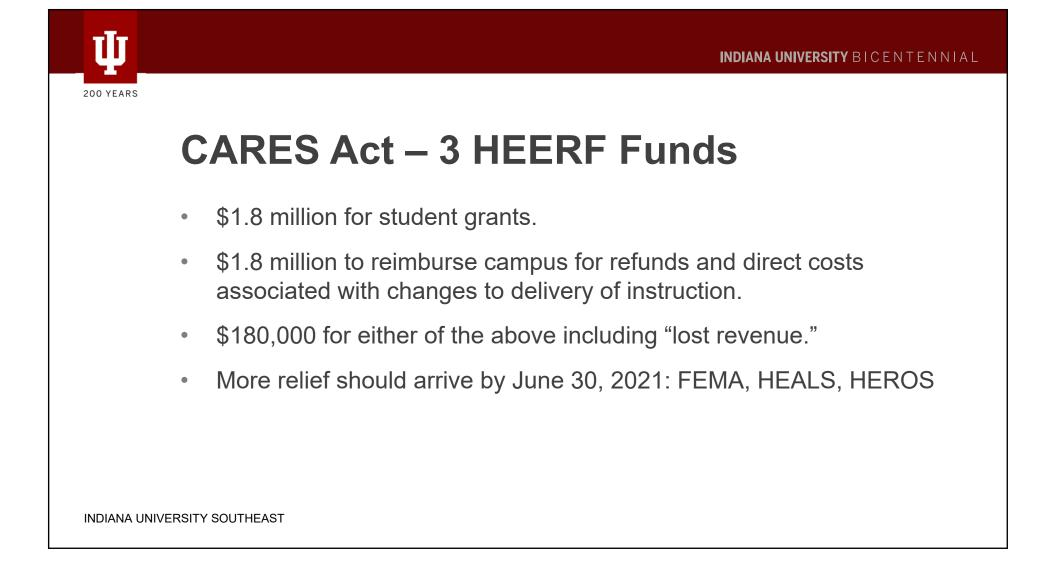


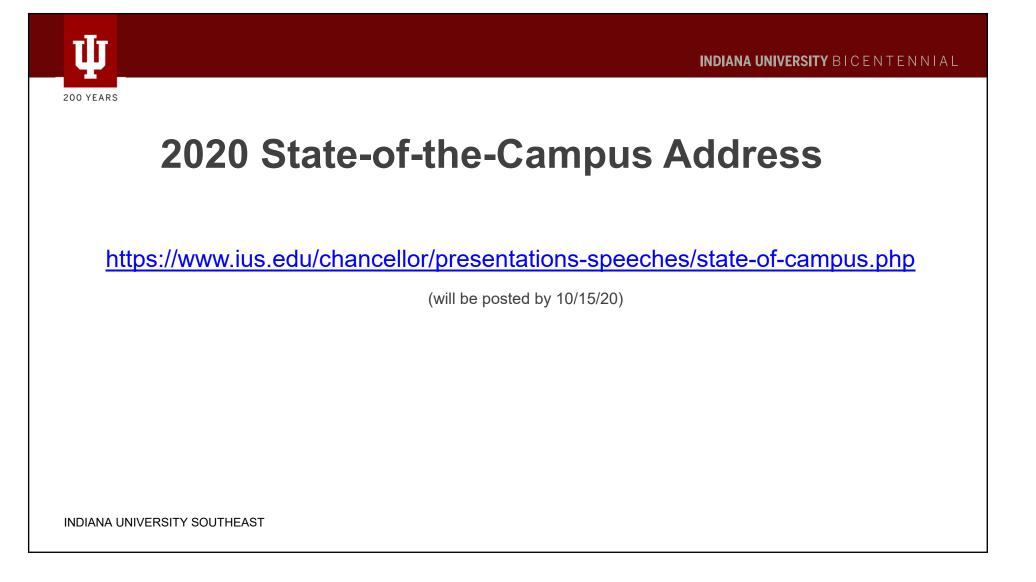


### **Fall Credit Hours**

- 9/02/19: 55,698.5 credit hours
- Fall 2020 Budget: 52,349.0 credit hours
- 8/31/20: 53,206.5 credit hours
- Fall credit hours came in (slightly) better than expected!







## **INDIANA UNIVERSITY** BICENTENNIAL